

DJIBOUTI ALI SABIEH

NDPBA REGIONAL PROFILE



©2022 Pacific Disaster Center

REGIONAL PROFILE



CAPITAL: ALI SABIEH Area: 2,400 km2



RISK AND VULNERABILITY COMPONENT SCORE



MULTI-HAZARD RISK (MHR) - Very Low

Score: 0.302 • Rank: 6/6



Population (2015 Statistics) 86,949



RESILIENCE (R) - Very High Score: 0.553 • Rank: 2/6

VULNERABILITY (V) - Low

Score:0.425 • Rank: 5/6



Chronic Food Insecurity (Population at Moderate or Higher) **47.2%**



MULTI-HAZARD EXPOSURE (MHE) -Very Low Score: 0.013 • Rank: 6/6



Youth Unemployment **80.0%**



Households without Access to Improved Water 46.0%




2

COPING CAPACITY (CC) - Very High Score: 0.532 • Rank: 2/6



Adult Literacy Rate 42.0%





RANK: 6 / 6 REGIONS





Drought

(MHE)

SCORE: 0.013

Critical Infrastructure Exposed:

MULTI-HAZARD EXPOSURE



100% **104.113**

Earthquake

\$450 Million

Critical Infrastructure Exposed: 100%



2%

1,771

\$16 Million **Critical Infrastructure Exposed:** 0%



321 \$20 Million 0%



14% **1**5,029 \$78.9 Million

Landslide

Critical Infrastructure Exposed: 0%

Critical Infrastructure Exposed: 0%





MHE 0.013

REGIONAL PROFILE

Raw MHE 0.026

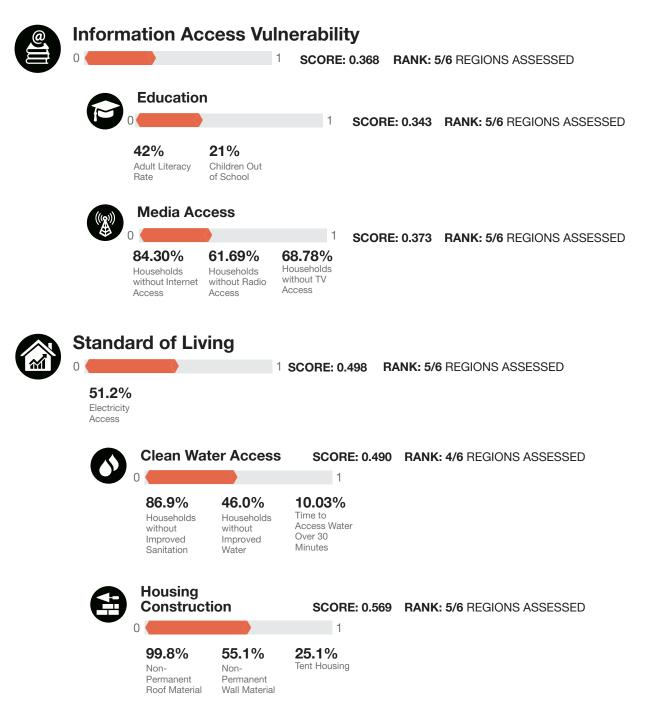
Relative MHE 0.000

National Disaster Preparedness Baseline Assessment: Djibouti



RANK: 5 / 6 REGIONS ASSESSED SCORE: 0.425

Vulnerability in Ali Sabieh is primarily driven by Environmental Stress and Populations of Concern. The bar charts indicate the socioeconomic themes contributing to the overall Vulnerability score.



VUI	.NERAE	BILITY (V)		NK: 5 / 6 REGIONS ASSESSED ORE: 0.425			
Vulne	erable Hea	Ith Status					
0 5.11% Malnutritii Incidence	on Population	1 SCORE: 0.2	19 RANK: 5/6 REG	IONS ASSESSED			
0.33 Gini Coer	fficient	1 SCORE: 0.2	89 RANK: 5/6 REC	GIONS ASSESSED			
çơ	Gender Ine						
	0	1 SC	ORE: 0.441 RANK	K: 4/6 REGIONS ASSESSED			
	0.92 Female to Male Secondary Enrollment	40.9% Women's Access to Microfinance					
Food Access Vulnerability							
		¹ SCORE: 0.42	24 RANK: 5/6 REG	IONS ASSESSED			
	Food Ins	security					
	0	1 5	CORE: 0.349 RAN	IK: 4/6 REGIONS ASSESSED			
	8.92% Food Insecure Households	75.3% Rural Households Receiving Food Aid 47.16% Chronic Food Insecurity					
Food Supply Vulnerability							
	0		SCORE: 0.500 RAM	NK: 4/6 REGIONS ASSESSED			
	55% Households Experiencing Drought Shock	18% Households Impacted by Rising Prices					

REGIONAL PROFILE

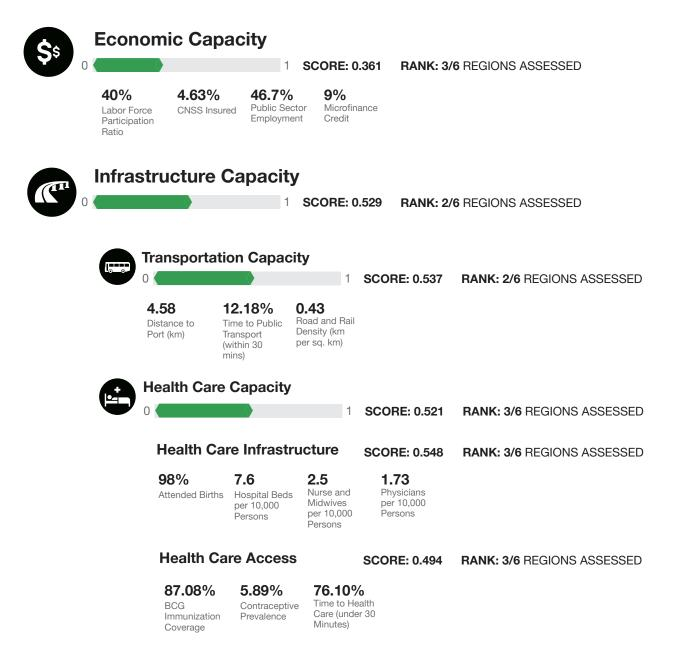
VULNERABILITY (V)	RANK: 5 / 6 REGIONS ASSESSED SCORE: 0.425
Population Pressures 1 SCORE: 0.171 4.87% 80.0% Average Annual Population Growth Youth Unemployment	RANK: 6/6 REGIONS ASSESSED
Populations of Concern 1 SCORE: 0.632	RANK: 1/6 REGIONS ASSESSED
Migrants and Refugees 1 Score 42.59% Nomadic or Special Populations Populations	: 0.349 RANK: 5/6 REGIONS ASSESSED
Other Populations of Concern 0 1 SCORE 5.41% 13.3% Elderly Disability Population Disability	0.916 RANK: 1/6 REGIONS ASSESSED
0 1 SCORE: 0.286 0 14.20% Flood Impacts Locust Impacts	RANK: 4/6 REGIONS ASSESSED
Image: Second system 1 Score: 0.942 34.51 96.00% 18.3% Air Quality (ug/ m3) 96.00% Income from Sale of Charcoal or Firewood 48.62%	RANK: 1/6 REGIONS ASSESSED

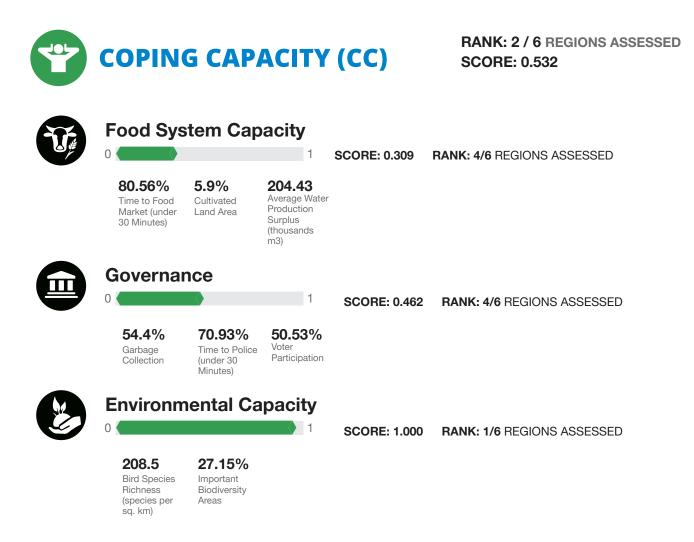
6



RANK: 2 / 6 REGIONS ASSESSED SCORE: 0.532

Ali Sabieh exhibits weaker Coping Capacity in the areas of Food System Capacity and Economic Capacity. The bar charts indicate the socioeconomic themes contributing to the overall Coping Capacity score.







RESILIENCE (R)

RANK: 2 / 6 REGIONS ASSESSED SCORE: 0.553

Ali Sabieh's score and ranking are due to Low Vulnerability combined with Very High Coping Capacity scores.

Below are the four thematic areas with the weakest relative scores:



Environmental Stress



Populations of Concern



Food System Capacity



Economic Capacity

8

KEY FACTORS INFLUENCING RESILIENCE



Environmental Stress

Environmental stressors such as the depletion or contamination of natural resources can exacerbate natural hazards and negatively impact the health, safety, and economic security of the population.



Populations of Concern

Displaced and nomadic populations have unique barriers in accessing disaster relief and public benefits, and may lack ties, connections, or support systems as a result of conflict or migration. Challenges in understanding legal rights and available services are complicated by language and cultural barriers, rules and regulations, remoteness from services, and a generalized climate of fear. Strengthen community networks and partnerships with national and international NGOs to help focus the delivery of information and support services to vulnerable populations before, during, and after disasters. Ensure that the elderly and those with special needs are included in disaster management related plans.



Food System Capacity

The changing frequency and intensity of disasters can expose the entire food system to supply chain disruptions. Build more resilient and climate-friendly local agricultural systems through training of farmers in sustainable practices (e.g., soil improvement, erosion reduction) and improve efficiencies in food marketing, storage, delivery, and waste management to improve the nutrition and food security of present and future generations.



Economic Capacity

A strong economic foundation provides an indication of a region's ability to absorb economic losses and quickly mobilize financial assets for preparedness, response and recovery activities. Limited economic capacity correlates to disproportionate disaster impacts.

HAZARD-SPECIFIC RISK (HSR)				
	Drought	RANK: 4 / 6 REGIONS ASSESSED SCORE: 0.164		
-Mp-	Earthquake	RANK: 3 / 6 REGIONS ASSESSED SCORE: 0.372		
	Flash Flood ♦	RANK: 6/6 REGIONS ASSESSED SCORE: 0.000		
MÈ	Landslide	RANK: 6/6 REGIONS ASSESSED SCORE: 0.131		
	Sea Level Rise	RANK: 5 / 6 REGIONS ASSESSED SCORE: 0.000		
	Volcano •	RANK: 5/ 6 REGIONS ASSESSED SCORE: 0.000		
	Wildfire	RANK: 5 / 6 REGIONS ASSESSED SCORE: 0.006		

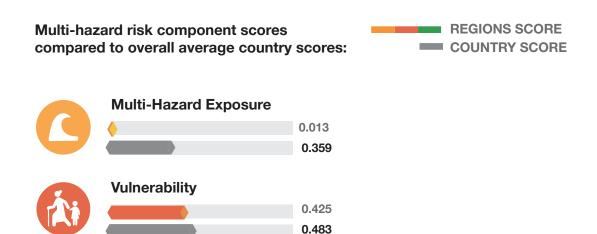


MULTI-HAZARD RISK (MHR)

Coping Capacity

6/6 RANK WITHIN REGIONS Score: 0.302

Ali Sabieh's score and ranking are due to Very Low Multi-hazard Exposure combined with Low Vulnerability and Very High Coping Capacity scores.



0.532 0.438



Better solutions. Fewer disasters.

Scher word.

1305 N Holopono Street Suite 2, Kihei, HI 9675 3

P: (808) 891-0525 F: (808) 891-0526



@PDC_Global





